
SABRINA

PRODUCT INFORMATION:







PRODUCT NUMBER:

Product	Product number	Weight kg	Height mm
SABRINA 1	606161-1	1120	1295

BOTTOM PLINTH:

SABRINA 1	200514	95	70

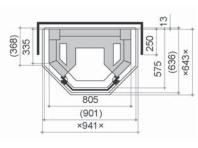
CHANGE OPTIONS:

- * Extra layer 280 mm for inner stones
- * Extra layer 280 mm for outer stones
- * Top connection (depth +140 mm, Ø150 mm)

NEEDED FOR ASSEMBLY:

* Mortar 1 x 25 kg (not included in NunnaUuni delivery)

LAYOUT DRAWINGS:



SABRINA 1

SABRINA 1

x...x, Measurement incl. shelf (...), Bottom plinth dimensions

PRODUCT INFORMATION

	BAKING OVEN / BAKING SPACE		FIREWOOD			FLUE CALCULATION VALUES (1					
	Width [mm]	Depth [mm]	Length fireplace / cooker [cm]	Max amount of wood [kg]	Length baking oven [cm]	Flue gas temperature [°C]	Min. flue draught [Pa]	Mass flow [g/s]	Burning heat output [kW]	Flue connection [A/B] Ø	Burning air approx. m³/h
Sabrina	-	-	25	10	-	215	16	26,6	29,4	180	75

FLUE CONNECTION TABLE

	F	RECOMMEND	ED FLUE [mm]	FLUE CONNECTION MEASUREMENTS [mm] INCOMI			OMING AIR		
	approx. 150x150	approx. 150x200	approx. 150x300	round Ø	[A]	[B]	[C] <mark>(2</mark>	Incoming air pipe location L [mm]	Replacement air unit	HRT
Sabrina	x	х	-	150-180	150-200	300	300 (round connection: 260)	435	-	910400

SAFETY DISTANCES TO COMBUSTIBLE MATERIALS

	According to EN 15250			
	Behind	On the sides		
Sabrina	150	150		

1) The flue calculation values apply for countries that require flue calculation in accordance with the DIN 18160 and DIN EN 13384 standards. It is recommendable to contact chimney sweeper beforehand.

2) When installing with bottom plinth, flue connection (+70mm) will be raised according to thickness of the plinth.

Take a notice of the countryspecific approvals in section 3

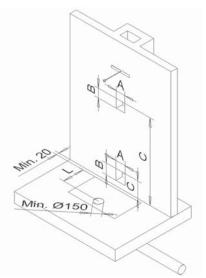
NOTES!

The flue heat category required by the fireplace is T350.

The recommended minimum flue height is 5 m with Ø180 mm. In countries where the flue calculation is required, should the calculation be done according to the instructions and regulations of the flue calculation.

A damper designed for adjusting the draft is always recommended for a flue connection or flue.

Country- and region-specific regulations must be adhered to when installing the fireplace



NunnaUuni Oy reserves the right to make alterations